

Manhole Products

96" Type 208b Maintenance Hole City of Seattle Standard Plan

Grade Adjustment Rings Available

2", 3", 4", 6"

Hole or Knock Out Dimensions

- Maximum hole size is 84 inches
- 12 inches of minimum distance between holes
- 3 inch diameter lifting holes provided
- Cored, cast-in and custom block-out/knock-outs available

Conformity Standards

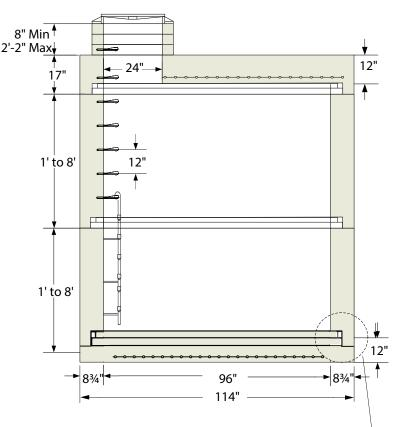
- ASTM C478 Manhole
- ASTM C443 rubber gasket joint
- ASTM D4101 & 232A/B polypropylene steps and ladders

Options Available

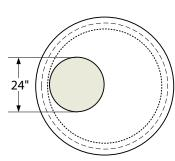
- Offset flat-top square access opening
- Specialized coatings
- Kor-N-Seal boots
- Cored holes
- 1' thru 10' Polypropylene ladders

Section Specifications

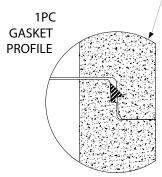
Height	Section	Base Slab
12"	2,954 LBS	9,955 LBS
24"	5,973 LBS	
36"	8,992 LBS	Flat Top
48"	12,010 LBS	10,675 LBS
60"	15,029 LBS	10,073 LB3
72"	18,048 LBS	
84"	21,067 LBS	
96"	24,077 LBS	



Top Slab Plan View Gasket Shown Uncompressed



www.shopeconcrete.com



1-800-422-7560 [TOLL FREE]



Note: Drawings not to scale

